Norwood Parade Precinct Committee Agenda & Reports

13 February 2024

Our Vision

A City which values its heritage, cultural diversity, sense of place and natural environment.

A progressive City which is prosperous, sustainable and socially cohesive, with a strong community spirit.

City of Norwood Payneham & St Peters

175 The Parade, Norwood SA 5067

Telephone 8366 4555 Facsimile 8332 6338

Email townhall@npsp.sa.gov.au
Website www.npsp.sa.gov.au



To all Members of the Norwood Parade Precinct Committee

Committee Members

- Mayor Robert Bria (Presiding Member)
- Cr Sue Whitington
- Cr John Callisto
- Cr Josh Robinson
- Cr Victoria McFarlane
- Ms Brigitte Zonta
- Ms Hannah Waterson
- Mr Joshua Baldwin
- Mr Mario Boscaini
- Mr Michael Zito
- Mr Rik Fisher
- Mr Tom McClure
- Mr William Swale

Staff

- Mario Barone (Chief Executive Officer)
- Keke Michalos (Manager, Economic Development & Strategy)
- Tyson McLean (Economic Development Officer)

NOTICE OF MEETING

I wish to advise that pursuant to Sections 87 and 88 of the *Local Government Act 1999*, the next Ordinary Meeting of the Norwood Parade Precinct Committee, will be held in the Mayors Parlour, Norwood Town Hall, 175 The Parade, Norwood, on:

Tuesday 13 February 2024, commencing at 6.30pm

Please advise Keke Michalos on 83664509 or email kmichalos@npsp.sa.gov.au, if you are unable to attend this meeting or will be late.

Yours faithfully

Mario Barone

CHIEF EXECUTIVE OFFICER

City of Norwood Payneham & St Peters

175 The Parade, Norwood SA 5067

Telephone 8366 4555 Facsimile 8332 6338

Email townhall@npsp.sa.gov.au
Website www.npsp.sa.gov.au



Page No.

1.	CONFIRMATION OF MINUTES OF THE NORWOOD PARADE PRECINCT COMMITTEE MEETING HELD ON 24 OCTOBER 2023
2.	PRESIDING MEMBER'S COMMUNICATION1
3.	NORWOOD PARADE PRECINCT NEWS1
4.	STAFF PRESENTATION
5.	STAFF REPORTS1
	5.1 PROGRESS REPORT ON THE IMPLEMENTATION OF THE 2023-2024 ANNUAL BUSINESS PLAN
	5.2 THE NORWOOD PARADE PRECINCT SEPARATE RATE 2024-2025, 2025-2026 & 2026-2027 . 7
	5.3 DEVELOPMENT OF THE DRAFT 2024-2025 NORWOOD PARADE PRECINCT ANNUAL BUSINESS PLAN
	5.4 THE PARADE PRECINCT OCCUPANCY LEVELS ANNUAL ASSESSMENT 202314
6.	OTHER BUSINESS21
7.	NEXT MEETING
8.	CLOSURE21

VENUE Mayors Parlour, Norwood Town Hall

HOUR

PRESENT

Committee Members

Staff

APOLOGIES

ABSENT

TERMS OF REFERENCE:

The Norwood Parade Precinct Committee is established to fulfil the following functions:

- To develop and have oversight of the Annual Business Plan and Budget based on the Separate Rate for The Parade Precinct.
- The Budget developed by the Norwood Parade Precinct Committee must be considered in conjunction with the Annual Business Plan and the amount recommended to the Council for approval by the Council, is required to meet the objectives set out in the Annual Business Plan.
- To have oversight of the implementation of the Annual Business Plan as approved by the Council.
- Through the initiatives as set out in the Annual Business Plan ensure the development and promotion of The Parade as a vibrant shopping, leisure and cultural destination for businesses, residents and visitors.
- To initiate and encourage communication between businesses within the Precinct.
- 1. CONFIRMATION OF MINUTES OF THE NORWOOD PARADE PRECINCT COMMITTEE MEETING HELD ON 24 OCTOBER 2023
- 2. PRESIDING MEMBER'S COMMUNICATION
- 3. NORWOOD PARADE PRECINCT NEWS

Committee Members to report on news from the Precinct.

- 4. STAFF PRESENTATION
- 5. STAFF REPORTS

5.1 PROGRESS REPORT ON THE IMPLEMENTATION OF THE 2023-2024 ANNUAL BUSINESS PLAN

REPORT AUTHOR: Economic Development Officer

GENERAL MANAGER: Chief Executive Officer

CONTACT NUMBER: 8366 4512 **FILE REFERENCE:** qA119911 **ATTACHMENTS:** A – D

PURPOSE OF REPORT

The purpose of this report is to provide the Norwood Parade Precinct Committee, with an update on the implementation of the 2023-2024 Norwood Parade Precinct Annual Business Plan.

BACKGROUND

At its meeting held on Tuesday, 16 May 2023, the Committee endorsed the 2023-2024 Annual Business Plan for The Parade Precinct and resolved to forward it to the Council for its endorsement. Subsequently, the Council endorsed the Annual Business Plan at its meeting held on Monday, 10 July 2023.

For the 2023-2024 financial year, the value of the Separate Rate on The Parade Precinct businesses, which is raised and collected by the Council, is \$215,000. In addition, \$83,839 has been carried forward from the 2022-2023 Budget, making the total of the 2023-2024 Budget \$298,839.

A summary of the overall budget, expenditure and amount currently allocated is contained in Attachment A.

DISCUSSION

1. STRATEGY 1: EVENTS & PLACEMAKING

1.1 2024 AFL GATHER ROUND

At its meeting held on Tuesday, 24 October 2023, the Committee allocated \$25,000 from a combination of strategies and Budget lines within the Annual Business Plan to assist with marketing and promoting The Parade during the upcoming 2024 AFL Gather Round, which will see two (2) AFL games be played at Norwood Oval on The Parade on Friday, 5 April 2024 and Sunday, 7 April 2024.

The Council is currently in the process of organising a number of events and activities in addition to the Norwood Food and Wine Festival, which will be held on Sunday, 7 April 2024, and which is being arranged by the State Government. As components of the events are developed, promoting The Parade as the ultimate, shopping, dining and lifestyle destination will remain the priority and all available opportunities will be used to encourage people to come to the Gather Round offerings and experience what The Parade has to offer. A post event overview will be provided to the Committee at its next meeting, scheduled for Tuesday, 30 April 2024.

1.2 A DAY OF FASHION 2023

The 2023 A Day of Fashion was held on Saturday, 14 October, the weekend before ADL Fashion Week, which was held from Friday, 20 October 2023 to Sunday, 22 October 2023.

In total twenty-eight (28) fashion related businesses and four (4) non-fashion related businesses participated in the day with in-store offers and activations. This is down on previous years (33 in 2023 and 65 in 2022) and is likely due to a number of factors including the declining presence of fashion related businesses along The Parade and that shopping days no longer have the appeal they once had due to sales occurring all year round and major shopping events such as Black Friday, which attract big crowds and sales.

The participating businesses were supported by other activations within the precinct, including the Norwood Clothes Swap event, which featured two (2) sessions. Ticket holders could bring along ten (10) garments of their own that they were happy to part with in exchange for the chance to select ten (10) new garments to take home with them.

This event was held in the Norwood Concert Hall and attracted 76 and 53 attendees respectively.

Along the street, live music contributed to the atmosphere at four (4) locations from 11.00am to 2.00pm.

Disappointingly, the weather on the day was not conducive to attracting large numbers of visitors as it was cold and wet. Despite the weather conditions and the lower participation rates from businesses, the Council still received positive feedback from a variety of the participating businesses including:

"The day was much busier than a normal Saturday trade" – Ian's Shoes for Women

"Had full bookings for the day. Better than a normal Saturday trade" – Bailey Nelson Eyewear

The Spendmapp analysis highlights the following amount of daily expenditure in the category of 'Department Stores & Clothing' in Norwood for each of the shopping day events held between 2019 and 2023:

- A Day of Fashion 2019: \$184,281
- VIP Shopping Day 2020: \$212,261
- Spring Shopping Day 2021: \$203,250
- A Day of Fashion 2022: \$159,459
- A Day of Fashion 2023: \$181,370

The average expenditure in the category of 'Department Stores & Clothing' in Norwood on a Saturday (across all available data during 2023, excluding December 2023) is \$138,668.27, highlighting that the 'A Day of Fashion' events have resulted in a positive increase in expenditure.

However, following an internal review of the event, Staff concluded that other options need to be investigated on how this initiative can be promoted and supported. A decision on the future of the 'A Day of Fashion' event and other options and recommendations will be prepared for the Committee's future consideration in due course.

2. STRATEGY 2: MARKETING & COMMUNICATIONS

2.1 CONTINUATION OF THE DIGITAL MARKETING CAMPAIGN

At its meeting held on Tuesday, 16 May 2023 the Committee endorsed the following regarding a digital marketing campaign for The Parade:

3. That \$20,000 from the 'Marketing & Communications' budget be allocated to a digital marketing campaign, which is measurable.

This was subsequently endorsed by the Council at its meeting held on Monday, 5 June 2023.

Further to this, at its meeting held on Tuesday, 24 October 2023, the Committee endorsed the following regarding the continuation of the digital marketing campaign:

2. That the Committee allocates an additional \$20,000 from the 'Marketing & Communications' budget to the Digital Marketing Campaign, bringing the total allocated budget to \$40,000.

This was subsequently endorsed by the Council at its meeting held on Monday, 6 November 2023.

Say Cheese Social has been appointed to contribute to the delivery of the digital marketing campaign, which includes consistency in the messaging and look and feel of the digital content.

Say Cheese Social has been actively involved in generating additional content, with a particular focus on the creation of more reels and photography to highlight The Parade's promotional endeavours.

In the coming months, Say Cheese Social is scheduled to conduct visits to over 50 businesses located along The Parade. The primary objective of these visits is to spotlight various trader groups, including retail, services, and distinctive experiences. Emphasis will be placed on promoting The Parade Gift Cards as a gifting option.

To amplify the impact of the campaign, specialised reels will be curated for key occasions, such as Valentine's Day and Mother's Day. Furthermore, the campaign will illuminate the vibrant nightlife of The Parade, featuring prominent restaurants in the area.

Initial feedback from traders engaged in the campaign has been overwhelmingly positive. Numerous businesses have actively 're-shared' the posts, indicating a high level of enthusiasm for the initiative. Valuable feedback has been received through interactions on The Parade Instagram page.

A report showcasing engagement metrics, follower growth, and the identification of top-performing posts will be compiled at the conclusion of the campaign in June 2024. These results will be presented to the Committee at the corresponding meeting.

2.2 CITYMAG PARADE FEATURE 2023

The Parade was featured in a special edition of CityMag's Spring 2023 release, which celebrated 10 years since its creation. The Parade feature focussed on wellness businesses within the Precinct, as well as spruiking the *A Day of Fashion 2023* event. The wellness feature was something different for The Parade, shining a light on some of the more unique businesses in the Precinct. A copy of the spread is contained in **Attachment B**.

3. STRATEGY 3: IDENTITY & BRAND

3.1 CHRISTMAS DECORATIONS 2023

On Tuesday, 14 November 2023, the annual Parade Precinct Christmas decorations were installed. The suite of decorations includes the on-street stobie pole decorations and banners, which are funded by the Precinct and the live tree decorations in front of the Norwood Town Hall, Town Hall window decorations and 3-metre illuminated star, which are funded by the Council. This year's suite also included the two(2) new giant walk-through illuminated stars, which were installed in the Norwood Memorial Gardens (in front of Norwood Oval), images of which are contained in **Attachment C**. In accordance with the Committee's resolution, new street pole banners were also purchased for the 2023 Christmas period and were installed accordingly.

The star themed decorations continue to have an impact on The Parade's Christmas vibe, with Citizen Services receiving many compliments about the decorations and the City of Adelaide also seeking information as to where they purchased.

3.2 CHRISTMAS DECORATIONS STRATEGY

At its meeting held on Tuesday, 24 October 2023, the Norwood Parade Precinct Committee endorsed the following with regards to the development of a Christmas DecorationS Strategy:

- 3. (a) That the Committee allocates up to \$10,000 for the development of a Christmas

 Decorations Strategy for The Parade, which includes the locations along The Parade for the installation of the Christmas decorations; and
 - (b) that the infrastructure requirements for the Christmas decorations be incorporated into the detail design stage of The Parade Masterplan.

A project brief is currently being prepared which will be used to seek expressions of interest from suitable consultants. The purpose of the Strategy is to provide direction on the location, theme and suite of assets that the Committee should look to purchase in order to increase the Christmas display within the Precinct and ultimately attract more visitors.

3.3 ANNUAL PARADE SHOPPING COMPETITION

At its meeting held on Tuesday, 24 October 2023, the Committee endorsed the following with regards to the annual Parade Shopping Competition:

- 1. That the Committee recommends that a motor vehicle be progressed as the major prize for the Norwood Parade Precinct Annual Shopping Competition 2024.
- 2. That a local holiday up to the value of \$10,000 be offered as the second prize.
- 3. That \$1,200 be allocated for twelve (12) \$100 Parade Gift Card prizes to be drawn over the course of the Norwood Parade Precinct Annual Shopping Competition 2024.
- 4. That the Committee allocates up to \$65,000 in total for the major Norwood Parade Precinct Annual Shopping Competition 2024, comprising of \$50,000 from the "Identity & Brand Competitions" and \$15,000 from the "Marketing & Communications Advertising" budgets. This budget is inclusive of a financial contribution towards the major prize (if applicable), all operational elements and all marketing and promotion associated with the competition.

The minutes were subsequently endorsed by the Council at its meeting held on Monday, 6 November 2023.

In response to the endorsed resolution, three (3) car dealerships were contacted and invited to provide a proposal on a vehicle they could supply within the allocated budget. The three (3) dealerships were:

- Jarvis Ford;
- Solitaire Automotive Group; and
- Stillwell Ford.

Both Jarvis Ford and Solitaire Automotive Group submitted a proposal, however Stillwell Ford did not respond to the expression of interest. The proposals received were:

- Jarvis Ford proposed a <u>Ford Puma ST Line (model year 2023.75) 1.0l Petrol 7 Speed Automatic in colour 'Magnetic'</u>; and
- Solitaire Automotive Group proposed a <u>Volkswagen Polo Life 1.0 5dr Manual (white)</u> or a <u>Fiat 500</u> Dolcevita Series 11 (white).

The following considerations were applied in determining which vehicle was more suitable as the first prize in the Norwood Parade Precinct Annual Shopping Competition 2024:

- vehicle practicability (i.e. size of car, manual Vs automatic);
- demographic of Parade shoppers;
- location of provider;
- has the car been offered before; and
- cost (and amount of discount offered).

Based on the abovementioned considerations, it was determined the proposal submitted by Jarvis Ford, a *Ford Puma*, was the most suitable option for first prize in the Norwood Parade Precinct Annual Shopping Competition 2024. The reasons for selecting this vehicle and partnering with Jarvis Ford are as follows:

- as per drive.com.au the *Ford Puma* has been named the Drive Car of the Year Best Light SUV on back-to-back occasions;
- the vehicle is automatic (the Volkswagen Polo is manual);
- the vehicle size lends itself to having more boot space and being a generally more practicable vehicle;
- more versatile vehicle, including being suitable for small families in terms of its overall size, with The Parade attracting a range of shoppers including families;
- the cost (excluding GST) is competitive with the other options (with Jarvis Ford offering a 15.5% discount on the RRP); and
- Jarvis Ford is located within the Council area (Portrush Road, Trinity Gardens).

The reasons for not going with either of the vehicles proposed by Solitaire Automotive Group are that both vehicles are small in size, the FIAT 500 has been offered as a major prize previously and the Volkswagen Polo is a manual, which could potentially discourage people from entering.

Images of the Ford Puma are contained in Attachment D.

In respect to the second-place prize of a local holiday to the value of \$10,000, Staff contacted the Management at Sequoia Lodge and invited them to submit a proposal. They subsequently submitted a proposal, which is within the allocated budget. The components of their proposal are as follows:

- 3-night stay at Sequoia Lodge for two (2) people;
- All-inclusive package;
 - Sequoia Experience Curation Team, to plan the winners escape and curate their bespoke Itinerary at Sequoia and exploring the region.
 - Lodge welcome, the winner and their guest will be invited to gather at sunset to hear the stories
 of the region over a glass of local wine and cheese selection.
 - Daily a la carte breakfast in the Sequoia Lounge or on the private suite balcony overlooking the stunning Piccadilly Valley.
 - Daily Guided Nature walk, along the Heysen Trail, with sweeping views of Adelaide and the Mount Lofty Ranges. Look out for wallabies and kangaroos.
 - South Australian Cheese and Wine Discovery Experience.
 - o Curated minibar selection with local artisan produce to enjoy during the stay.
 - o Spring-fed private hot pool experience (60 minutes).
 - o Sequoia complimentary on-site experiences and activities.
 - Daily 2-course lunch at Hardy's Verandah Restaurant, Sequoia Lounge, or on the private suite balcony. For guests heading out for the day, a pre-ordered Sequoia picnic hamper can be arranged.
 - Nightly fine dining experience at 3 chef hat Hardy's Verandah Restaurant, or a casual dining experience in Hardy's Bar, Sequoia Lounge or in-suite dining.
 - Inclusive access to Sequoia's selected wine, spirits and cocktail list during the stay.
- 2-hour luxury driving experience through the Adelaide Hills in one of the following supercars (Ferrari, Lamborghini, McLaren, Aston Martin, Porsche, Audi, Chevrolet or Lotus) departing from and returning to Sequoia Lodge.

The competition is scheduled to commence with a pre-promotion period on Monday, 29 April 2024 before the competition opens on Monday, 6 May 2024 at 9.00am and closes at midnight on Sunday, 16 June 2024. The winners of first and second prize as well as week 6 winners of the gift cards to be drawn at midday on Thursday, 20 June 2024. The weekly winners of a \$100 Parade Gift Card (two (2) winners per week) will be drawn on a Thursday for the corresponding Monday to Sunday period of the competition.

RECOMMENDATION

That the report be received and noted.

Attachment A

Progress Report on the Implementation of the 2023-2024 Annual Business Plan

City of Norwood Payneham & St Peters

175 The Parade, Norwood SA 5067 Telephone 8366 4555

Facsimile 8332 6338

Email townhall@npsp.sa.gov.au

Website www.npsp.sa.gov.au



2023-2024 NPPC ANNUAL BUSINESS PLAN AND BUDGET

All expenditure is exclusive of GST

Annual Business Plan Strategy	Budget	Expenditure	Allocated	Remaining
1. Events & Placemaking	\$40,000	\$13,418	\$12,500	\$14,082
2. Marketing & Communications	\$90,000	\$42,724	\$54,700	-\$7,424
3. Identity & Brand	\$153,839	\$97,008	\$60,000	-\$3,169
4. Business Development	\$11,000	\$0	\$0	\$11,000
5. Administration	\$4,000	\$461.09	\$3,300	\$238.91
Total	\$298,839	\$153,611	\$130,500	\$14,727

Strategy 01 - Events and Placemaking				
Develop, deliver and support meaningful experiences that create remarkab	le memories on Tl	he Parade.		
1.1 Events and Placemaking		Expenditure	Allo	cated Budget
\$40,000				
A Day of Fashion 2023	\$	13,418.00		
AFL Gather Round 2024			\$	12,500.00
TOTAL	\$	13,418.00	\$	12,500.00
Strategy 02 - Marketing and Communications	<u> </u>			
Backed by research and analytics, implement a range of marketing campaig	gns and communic	ation strategie	es tha	nt promote
2.1 Website		Expenditure		cated Budget
\$5,000				
Photography			\$	3,000.00
TOTAL	\$	-	\$	3,000.00
2.2 Social Media				
\$20,000				
Social Media Agency Influencer Campaign (Say Cheese Social)	\$	10,000.00		
Digital Marketing Campaign Influencer Contribution	s	82.00		
Continue with Digital Marketing Campaign			\$	20,000.00
TOTAL	\$	10,082.00	\$	20,000.00
2.3 Advertising				
\$65,000				
Advertising Agency Influencer Campaign (Online Path)	s	10,000.00		
AB-C Content Creation - July	S	700.00		
A Day of Fashion 2023	S	13,418.00		
AB-C Content Creation - August	S			
AB-C Content Creation - September	S			
AB-C Content Creation - October	S	700.00		
AB-C Content Creation - November	S			
AB-C Content Creation - December	Ś	700.00		
AB-C Content Creation - January			s	700.00
AB-C Content Creation - February			\$	700.00
AB-C Content Creation - March			S	700.00
AB-C Content Creation - April			s	700.00
AB-C Content Creation - May			\$	700.00
AB-C Content Creation - June			s	700.00
SA Style Publication Spring Edition	s	3,900.00		
Clockworks Digital Gift Card A1 Posters x 2	S	-/		
Go Well on The Parade 1 page spread in CityMag Solstice Media	\$			
AFL Gather Round 2024	-	,	\$	12,500.00
2024 Major Competition Advertising			\$	15,000.00

Ensure The Parade, Norwood remains Adelaide's premier main street through delivering in	itiati	ves that cred	ate c	onnections,
3.1 Sponsorship	E	xpenditure	Allo	cated Budget
\$5,000				
TOTAL	5		s	
3.2 Signage and Street Decorations	Ť		Ť	
\$87,839				
CHRISTMAS				
Christmas Banners	\$	7,860.00		
Clockworks Town Hall Christmas on Parade Window Stickers	\$	365.00		
Clockworks Giant Star Base New Decal	\$	1,086.00		
Clockworks Installation of Christmas Banners	\$	3,820.00		
Clockworks Giant Walk Through Stars Corflute Sign x 2	\$	200.00 44,926.37		
Christmas Decorations (2 x Giant walk Through Stars) Visual inspirations North Polar Pole Decorations Install and Dismantle	5	7,900.00		
North Polar All other Christmas Decorations Install and Dismantle	s	15,437.50		
Rawsons Electrical Parade Median Strip Investigations for Power (findings in Objective File: A736341)	s	332.00		
Develop a Christmas Decorations Strategy	Ť	332.00	s	10,000.00
TOTAL	\$	81,926.87	\$	10,000.00
3.3 Merchandise				
\$15,000				
Custom ORTC Parade Branded Caps	\$	9,081.82		
Cards for All Annual Access to Parade Gift Card Monthly Reporting	\$	150.00		
TOTAL	\$	9,081.82	\$	-
3.4 Competitions				
\$46,000				
2023 Annual Competition Travel Associates Payment	\$	4,000.00		
2023 Annual Competition \$2,000 Spending Money	\$	2,000.00	_	
2024 Annual Competition			\$	50,000.00
TOTAL	\$	6,000.00	\$	50,000.00
Create a conducive business environment where people are able to flourish through educa 4.1 Networking Events \$3,000	_	xpenditure	_	cated Budget
25,000				
TOTAL	s	_	s	-
4.2 Training & Workshops	_	xpenditure	_	cated Budget
\$4,000				
TOTAL	\$	-	\$	-
4.3 Business Support	E	xpenditure	Allo	cated Budget
\$4,000				
	-			
TOTAL	\$	-	\$	-
en a la companya di Albanda				
Strategy 05 - Administration				
Ensure the ongoing and effective administration of the Committee.				
5.1 Catering	E	xpenditure	Allo	cated Budget
\$1,000				
		\$277.00		
NPPC Special Meeting July 2023	\$	184.09		
NPPC Meeting 5 September 2023				\$300.00
NPPC Meeting 5 September 2023 NPPC Meeting 24 October 2023	₩		ı	\$300.00
NPPC Meeting 5 September 2023 NPPC Meeting 24 October 2023 NPPC Meeting 13 February 2024			_	
NPPC Meeting 5 September 2023 NPPC Meeting 24 October 2023 NPPC Meeting 13 February 2024 NPPC Meeting 30 April 2024			_	
NPPC Meeting 5 September 2023 NPPC Meeting 24 October 2023 NPPC Meeting 13 February 2024 NPPC Meeting 30 April 2024	\$	461.09	\$	
NPPC Meeting 5 September 2023 NPPC Meeting 24 October 2023 NPPC Meeting 13 February 2024 NPPC Meeting 30 April 2024 TOTAL 5.2 Precinct Documents	\$	461.09	\$	
NPPC Meeting 5 September 2023 NPPC Meeting 24 October 2023 NPPC Meeting 13 February 2024 NPPC Meeting 30 April 2024 TOTAL 5.2 Precinct Documents 63,000	s	461.09		900.00
NPPC Meeting 5 September 2023 NPPC Meeting 24 October 2023 NPPC Meeting 13 February 2024 NPPC Meeting 30 April 2024 TOTAL 5.2 Precinct Documents \$3,000 Distribution of 2024-2025 Parade Annual Business Plan Consultation Material		461.09	\$	\$300.00 900.00 400.00
NPPC Meeting 5 September 2023 NPPC Meeting 24 October 2023 NPPC Meeting 13 February 2024 NPPC Meeting 30 April 2024 TOTAL 5.2 Precinct Documents 53,000		461.09		900.00
NPPC Meeting 5 September 2023 NPPC Meeting 24 October 2023 NPPC Meeting 13 February 2024 NPPC Meeting 30 April 2024 FOTAL 5.2 Precinct Documents 63,000 Distribution of 2024-2025 Parade Annual Business Plan Consultation Material		461.09	\$	900.00

Attachment B

Progress Report on the Implementation of the 2023-2024 Annual Business Plan

City of Norwood Payneham & St Peters 175 The Parade, Norwood SA 5067

Telephone 8366 4555 Facsimile 8332 6338

Email townhall@npsp.sa.gov.au Website www.npsp.sa.gov.au



Go well on The Parade

RECOVERAT THE DRIPCLUB NORWOOD



Who san't feeling a bit each from the winter months? Dripclah is a look good, feel better destination, with pretty much any akin or body treatment a winter-wounded person could crave. And for a scrious pick-me-up, ask about their intravenous vitamin and mineral boost.

thedripolub.com.au norwoodgrthedripclub.com.av 1300 374 725

PAMPER AT SIAM RETREAT THAI MASSAGE & SPA



When a trip to Thusland is off the cards, you can still be transported with a heavenly. That massage. Chill out to the relaxing assends and anothing scents, and emerge bisnfully refreshed like the googusus butterfly you are.

niamostreat-com-au 08 8332 7044

STRETCHAT KIESER NORWOOD



Don't let old injuries put you off exercising. tent in satingaries pur you on exercising. Keser Nerwood is a physiotherapy, coercise physiology and strength and conditioning facility, with physiox who can design a strength training program for whatever's important to yo

Klessr.com.au infogkinser.com.au on 70955556

MOTIVATE AT

24 FIT NORWOOD



Got that booty back in your own time. Start your body transformation, cardio fitness or functional strength training in a positive, friendly and motivating environment and set yourself up for succ

24fit.com.au/clubs/norwood 06 9332 2214

SPRING CLEAN YOUR WARDROBE

NORWOOD CLOTHING SWAP

Retail thorapy that won't weigh gulky anyour conscience. Bring 10 of your well looked after garments or accessories that you value but no larger waar and exchange them for once you will.

Sosunday, 14 October Norwood Concert Hall, Norwood Bookings Essential

A DAY OF FASHION SPECIALS

End of season sales are so passi. Instead, revel in the back on The Parade for this one-off day of shopping horsen, featuring not-to-be-missed discounts and in-store experiences.

Saturday, 14 October The Parade, Norwood

MONDAY MARKET

The destination for fashionistax, Monday Market stocks prolesed clothes that are simply just too good to give away. Or, if you're ready for your own spring clean, get in touch to

Monday Friday, 9.30am 4.30pm Saturday, 10am 4pm 11/47 The Parade, Norwood

THRIFTING FOR **EASHION**

Looking for something unique and statainable? Take a stroll hobsech the many op shops ading clothes, bandhays, classic books and homewares. Find a pre-loved treasure along The Parade and go home feeling good.

Senthe Op Shop Trail map at rpsp.sa.gov.au

Like to plan abend? See which fashion stores await at theparadenerwood.com/shop

Attachment C

Progress Report on the Implementation of the 2023-2024 Annual Business Plan

City of Norwood Payneham & St Peters 175 The Parade, Norwood SA 5067

Telephone 8366 4555

Facsimile

8332 6338 Email townhall@npsp.sa.gov.au Website www.npsp.sa.gov.au



Norwood Payneham & St Peters







Attachment D

Progress Report on the Implementation of the 2023-2024 Annual Business Plan

City of Norwood Payneham & St Peters 175 The Parade, Norwood SA 5067

 Telephone
 8366 4555

 Facsimile
 8332 6338

Email townhall@npsp.sa.gov.au Website www.npsp.sa.gov.au











5.2 THE NORWOOD PARADE PRECINCT SEPARATE RATE 2024-2025, 2025-2026 & 2026-2027

REPORT AUTHOR: Economic Development Officer

GENERAL MANAGER: Chief Executive Officer

CONTACT NUMBER: 8366 4512 FILE REFERENCE: qA119911 ATTACHMENTS: A - B

PURPOSE OF REPORT

The purpose of this report is to seek the Norwood Parade Precinct Committee's endorsement to continue to levy a Separate Rate on The Parade Precinct for the next three (3) financial years (2024-2025, 2025-2026 & 2026-2027). The Committee's recommendation will then be presented to the Council for its endorsement to be released for consultation with the key stakeholders (The Parade Precinct business and property owners / managers).

BACKGROUND

At its meeting held on Tuesday, 4 May 2021, the Norwood Parade Precinct Committee endorsed the following:

- 1. That the Committee recommends to the Council that it endorses The Norwood Parade Precinct Separate Rate for The Parade Precinct (as shown on the Norwood Parade Precinct Map contained in Attachment C) for a further three (3) years commencing on 1 July 2021.
- 2. That the Committee supports the amount of revenue raised by the Separate Rate on The Parade to be set at \$215,000 for all three (3) financial years 2021-2022, 2022-2023 and 2023-2024, having considered all submissions received during the consultation period.

Subsequently, the Council endorsed the continuation of the Separate Rate at the abovementioned amount at its meeting held Monday, 7 June 2021.

FINANCIAL AND BUDGET IMPLICATIONS

Prior to the most recent period of charging the Separate Rate, the revenue collected was based on raising \$205,000 in its base year, which was then increased in line with the Consumer Price Index (CPI) annually, resulting in varying totals collected in the subsequent years. However, in order to simplify the process and provide The Parade businesses and property owners with a level of certainty, a fixed rate of \$215,000 was set for each of the three (3) years.

To assist the Committee, **Table 1** shows a comparison of the Separate Rate for similar mainstreet precincts within metropolitan Adelaide.

TABLE 1: COMPARISON OF THE SEPARATE RATE COLLECTED FOR SIMILAR MAINSTREET PRECINCTS IN METROPOLITAN ADELAIDE

Year	Mainstreet / Precinct	Separate Rate Revenue
2023-2024	The Parade Precinct, Norwood	\$215,000
2023-2024	Goodwood Road, Goodwood	\$57,225
2023-2024	Unley Road, Unley	\$122,294
2023-2024	King William Road, Hyde Park	\$150,350
2023-2024	Fullarton Road	\$16,500
2023-2024	Jetty Road, Glenelg	\$660,245
2023-2024	Village Heart-Prospect Road, Prospect	\$19,500

The comparison demonstrates that the quantum of rates collected from The Parade Precinct is commensurate for the size of the Precinct and the number of businesses that fall within the Precinct.

Should the Separate Rate be extended for a further three (3) years, it is recommended that the Separate rate be increased by \$10,000 and set at \$225,000 for each of the 2024-2025, 2025-2026 and 2026-2027 financial years. This proposal would ultimately result in an increase of approximately 4.65% for each of the next three (3) consecutive years.

This Separate Rate model for The Parade has been designed to ensure that the Precinct remains viable in an increasingly competitive mainstreet and indoor shopping centre markets, where the Precinct is seen as South Australia's premier mainstreet.

A Separate Rate revenue of \$225,000 would ensure that the Council through the Committee is able to continue to deliver initiatives for the size and diversity of the businesses, properties and visitors to the Precinct. The reasons for proposing to increase the amount that is collected are explained in the Discussion section of this report.

RESOURCE ISSUES

The full Separate Rate revenue is used to deliver the various initiatives and programs outlined in the Annual Business Plan (the details of which are contained in a separate report in this Agenda). The Council provides all of the required staffing to service the Committee and to deliver various initiatives and programs that the Committee has approved within its funding from the Separate Rate levy of the Norwood Parade businesses. The resourcing provided by the Council includes Economic Development Staff, Marketing & Events Staff and Communications Staff.

CONSULTATION

It is anticipated that should the Council resolve to continue to collect a Separate Rate, the Council will consult with the key stakeholders (The Parade Precinct business and property owners / managers) in accordance with the provisions outlined under the *Local Government Act 1999*.

Consultation will be scheduled to commence at 9.00am Thursday, 14 March 2024 and conclude at 5.00pm Wednesday, 10 April 2024. To ensure that all affected stakeholders are well informed of the Council's intentions, a variety of different platforms will be used to communicate with the key stakeholders, including written information packs sent to all business and commercial property owners located within the Norwood Parade Precinct as contained in **Attachment A**. Information will also be placed on both the Council and Parade websites, in the monthly Business on Parade eNewsletter and in The Advertiser newspaper.

It should be noted that in addition to the consultation regarding the Separate Rate, The Parade business and property owners / managers, are consulted annually on the development of the Annual Business Plan, which outlines the way in which the budget, generated from the Separate Rate, will be utilised.

DISCUSSION

In accordance with the provisions of the *Local Government Act 1999*, the revenue collected by the Council as part of the Separate Rate, has been and will continue to be used expressly for the benefit of the area from which it is raised and for the property and business owners who pay the Separate Rate.

More specifically, the revenue that is collected and raised by the Separate Rate is allocated by the Council to the Norwood Parade Precinct Committee, which was established to perform the following functions.

- to develop and have oversight of the Annual Business Plan and Budget based on the Separate Rate for The Parade Precinct:
- to have oversight of the implementation of the Annual Business Plan as approved by the Council;

- to deliver initiatives as set out in the Annual Business Plan that contribute to the development and promotion of The Parade as a vibrant shopping, leisure and cultural destination for businesses, residents and visitors; and
- to initiate and encourage communication between businesses within the Precinct.

The draft budget that is developed by the Norwood Parade Precinct Committee must be considered in conjunction with the Annual Business Plan and the amount recommended to the Council for approval by the Council, is required to meet the objectives set out in the Annual Business Plan.

As Committee Members are aware, each financial year, the Committee is required to present an Annual Business Plan to the Council for its approval, outlining how the Committee intends to use the Separate Rate revenue to market and promote The Parade Precinct. An overview of the key programmes and initiatives that were delivered by the Norwood Parade Precinct Committee using the Separate Rate, over the past three (3) financial years is contained in **Attachment B**.

In general, each of the NPPC Annual Business Plans contains strategies to promote and market The Parade with the overarching objective of attracting more people to The Parade, which will ultimately enhance the prosperity and sustainability of The Parade. This in turn is likely to attract additional business opportunities, which contributes to the diversity of the businesses and services available and has the spinoff effect of increasing local employment opportunities.

Through the establishment of the Norwood Parade Precinct Committee and the revenue that is collected from the Separate Rate, the Council is ensuring that The Parade continues to maintain its status as South Australia's Premier Mainstreet. Achieving a dynamic and thriving commercial centre in turn creates a community hub and a sense of pride for residents, business owners and employees.

In considering whether to recommend an extension of the Separate Rate and to increase the revenue that is collected, the Committee and the Council must consider why they support the proposal of a Separate Rate in the first instance. A summary of these reasons is set out below, along with justification for increasing the revenue collected.

- The Parade is constantly facing increased competition from master planned, off-street shopping centres, in particular Burnside Village which is currently undergoing a multi-million dollar redevelopment. Other centres such as Westfields and Rundle Mall are also in competition with The Parade. These centres enjoy coordinated management, which includes a compulsory marketing levy along with maintenance of centre infrastructure and management of tenancy mix. While the charm and unique character of mainstreets like The Parade act as a significant drawcard, they simply cannot continue to compete in this increasingly competitive retail environment without a coordinated marketing approach;
- continuous and consistent marketing and establishment of initiatives has resulted in expenditure increasing throughout the Precinct as highlighted through *Spendmapp by Geografia* data;
- other mainstreets around metropolitan Adelaide are continuing to collect a Separate Rate to ensure they are able to employ marketing and promotional campaigns to encourage visitation and expenditure (i.e. Jetty Road, Glenelg and King William Road, Hyde Park);
- new events within The Parade Precinct have required a greater contribution from the Norwood Parade Precinct than had previously been budgeted for (i.e. AFL Gather Round);
- the Norwood Parade Precinct Committee has recently endorsed the creation of the Christmas Decoration Strategy to acquire assets over a period of time. The installation and dismantling costs associated with the current Christmas decorations, has increased due to increased materials and labour costs. Adding to the suite of decorations that are purchased and installed, will require additional budget allocation; and
- the general costs of marketing and delivering the range of events has increased due to factors such as inflation, and material costs etc.

OPTIONS

The Committee has a number of options available to it in terms of the recommendations that it makes to the Council, including recommending that a Separate Rate no longer be collected. However, given that a Separate Rate has now been applied for four (4) three (3) year periods, each time following comprehensive consultation with The Parade business community, and the Council waiving the Separate Rate for businesses in the 2020-2021 financial year, the option to no longer collect the Separate Rate is **not recommended**. Recommending to no longer collect the Separate Rate would be detrimental to the long-term survival and sustainability of The Parade particularly given the works being undertaken at nearby Burnside Village.

Alternatively, the Committee can recommend to the Council to increase the Separate Rate by a greater amount, for example to \$250,000 or \$300,000. Whilst this is an attractive option, it would add an additional cost to the businesses and property owners. For this reason a greater increase is **not recommended**.

The Committee could also recommend to the Council that it applies a staggered increase over the three (3) year period, for example Year 1 - \$225,000, Year 2 - \$235,000, Year 3 - \$245,000. This option would be more palatable and would better align with the reduced cost of living pressures predicted to occur in late 2024.

As such, it is **recommended** that the Committee recommends to the Council that it support the proposal to extend the Separate Rate for 2024-2025, 2025-2026 and 2026-2027 financial years at a rate of \$225,000 and that The Parade business community be consulted with regard to again declaring a Separate Rate for the Precinct.

CONCLUSION

The Separate Rate enables the Council to raise sufficient revenue to ensure high impact marketing and promotion and engaging initiatives for The Parade Precinct can occur. A safeguard has been built in with the three (3) year timeframe, at which time the Separate Rate will once again be evaluated for effectiveness and business and property owners themselves can determine its value to their business.

COMMENTS

Nil.

RECOMMENDATION

- 1. That the Committee advises and recommends to the Council that it supports the continuation of the Separate Rate for The Parade for a three (3) financial year period.
- 2. That the Committee supports the amount of revenue raised by the Separate Rate on The Parade to be set at \$225,000 for the 2024-2025, 2025-2026 and 2026-2027 financial years.

Attachment A

The Norwood Parade Precinct Separate Rate 2024-2025, 2025-2026 & 2026-2027

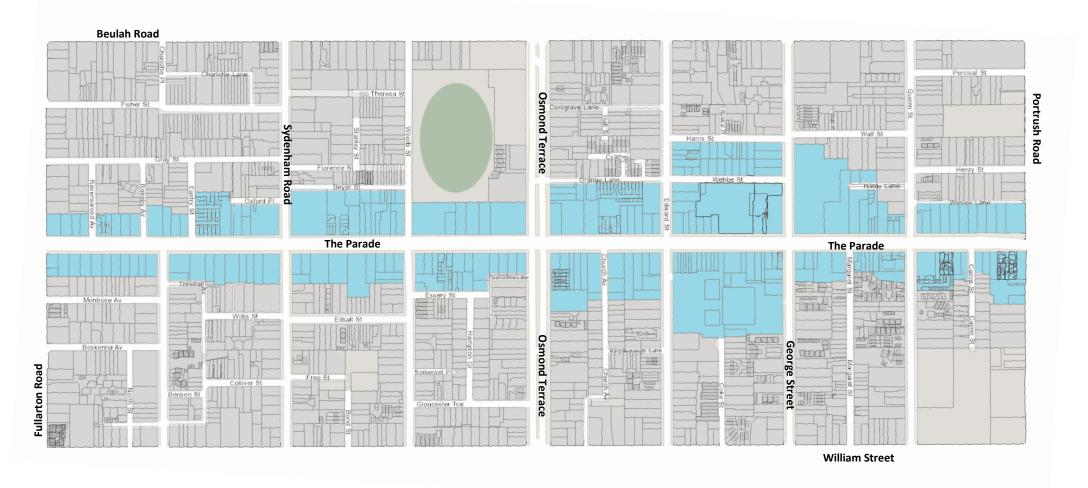
City of Norwood Payneham & St Peters 175 The Parade, Norwood SA 5067

Telephone 8366 4555 Facsimile 8332 6338

Email townhall@npsp.sa.gov.au Website www.npsp.sa.gov.au



NORWOOD PARADE PRECINCT



Commercial properties highlighted in blue form The Parade Precinct and are contributors to The Parade Separate Rate.

Image from South Australian Property and Planning Atlas.



City of

Norwood Payneham & St Peters

Attachment B

The Norwood Parade Precinct Separate Rate 2024-2025, 2025-2026 & 2026-2027

City of Norwood Payneham & St Peters 175 The Parade, Norwood SA 5067

Telephone 8366 4555 Facsimile 8332 6338

Email townhall@npsp.sa.gov.au Website www.npsp.sa.gov.au



NORWOOD PARADE PRECINCT COMMITTEE KEY ACHIEVEMENTS

2021-2022, 2022-2023 & 2023-2024

2021-2022

- Facilitated Art on Parade 2022
- Provided the Taste of The Parade Hospitality Voucher program
- Conducted the annual shopping competition (Win a FIAT 500 on The Parade)
- Installed the annual Christmas decorations
- Facilitated augmented reality Christmas activities along The Parade
- Sponsored the Festive Gallery on Osmond Terrace
- Provided the Parade Precinct Business Boost support program
- Supported advertising opportunity in the SATC Adelaide Visitor Guide 2022
- Conducted the Spend to Win Christmas competition in the lead up to Christmas 2021
- Continued to grow and communicate with The Parade Precinct database through the Business on Parade eNewletter
- Sponsored the Raising the Bar events that occurred at venues within the Precinct
- Held the annual Spring Shopping Day (now A Day of Fashion)
- Utilised The Parade Instagram page to conduct the Parade Post a Pic & Win competition
- Purchased Parade branded merchandise which was to be distributed at various events or on special occasions (double wine cooler bags, face masks and travel cutlery packs)
- Facilitated a number of Happy Hour Live & Local sessions at venues within the Precinct
- Delivered various marketing and promotional campaigns (print, digital and influencer)
- Maintained The Parade website and social media platforms
- Created the Norwood Parade Precinct Parking Map creation
- Continued to develop feature blogs on businesses based within the Precinct

2022-2023

- Facilitated Art on Parade 2023
- Conducted the annual shopping competition (Shop The Parade)
- Installed the annual Christmas decorations
- Undertook various Christmas on Parade initiatives (i.e. Christmas wreath making workshop, Brighten The Parade, How to Style series and TV feature on HelloSA)
- Sponsored the Festive Gallery on Osmond Terrace
- Sponsored the Raising the Bar events that occurred at venues within the Precinct
- Held the annual A Day of Fashion event (was Spring Shopping Day)
- Purchased Parade branded merchandise which was to be distributed at various events or on special occasions (Orbit Wireless Charger)
- Contributed to the inaugural AFL Gather Round which featured two (2) AFL games at Norwood Oval, including a Parade Facebook page AFL Gather Round competition
- Introduced the inaugural Parade Gift Card
- Maintained The Parade website and social media platforms

- Delivered various marketing and promotional campaigns (print, digital and influencer)
- Continued to develop feature blogs on businesses based within the Precinct

2023-2024

- Annual shopping competition (Shop to Win Car, holiday and gift cards) which will be delivered in May – June 2024
- Purchased new Christmas decorations (giant walk through stars)
- Installed the annual Christmas decorations
- Purchased new Christmas street pole banners
- Held the annual A Day of Fashion event (was Spring Shopping Day)
- Commenced an extensive digital marketing campaign (Google Ads, Influencers etc)
- Sponsored the Raising the Bar events that occurred at venues within the Precinct
- New photography for The Parade website
- Purchased Parade branded merchandise which is being distributed at various events or on special occasions (caps)
- Contributed to the second edition of the AFL Gather Round which will feature two (2) AFL games at Norwood Oval
- Maintained The Parade website and social media platforms
- Delivered various marketing and promotional campaigns (print, digital and influencer)
- Continued to develop feature blogs on businesses based within the Precinct

5.3 DEVELOPMENT OF THE DRAFT 2024-2025 NORWOOD PARADE PRECINCT ANNUAL BUSINESS PLAN

REPORT AUTHOR: Economic Development Officer

GENERAL MANAGER: Chief Executive Officer

CONTACT NUMBER: 8366 4512 FILE REFERENCE: qA119911

ATTACHMENTS: A

PURPOSE OF REPORT

The purpose of this report is to present to the Norwood Parade Precinct Committee, the *Draft 2024-2025 Norwood Parade Precinct Annual Business Plan*, for its consideration and approval.

BACKGROUND

Pursuant to the Committee's Terms of Reference, which have been set by the Council, The Norwood Parade Precinct Committee is required to prepare an Annual Business Plan prior to each financial year, to guide its programs and initiatives for the ensuing financial year and to assist in determining the funding requirements for consideration and approval by the Council.

The purpose of this report is to present to the Committee, the *Draft 2024-2025 Norwood Parade Precinct Annual Business Plan*, for consideration and endorsement. Following the Committee's endorsement of the *Draft 2024-2025 Norwood Parade Precinct Annual Business Plan*, the document will be presented to the Council for endorsement and approval as being suitable for consultation with The Parade Precinct business community.

FINANCIAL AND BUDGET IMPLICATIONS

The budget which has been allocated in the Draft Annual Business Plan for the 2024-2025 financial year is \$225,000. This is an increase from \$215,000, which was collected in 2023-2024 to deliver the Annual Business Plan. \$225,000 is also reflective of the amount that is proposed as part of the review of the Separate Rate revenue for the next three (3) financial years. This is subject to The Parade Separate Rate also being endorsed as recommended, which is the subject of another report within this agenda.

RESOURCE ISSUES

The implementation of the 2024-2025 Norwood Parade Precinct Annual Business Plan will be undertaken by Council staff and managed by the Manager, Economic Development & Strategy. Input and involvement from other Council staff and/or external contractors will be sought as required. Direction on expenditure will come from the Norwood Parade Precinct Committee.

CONSULTATION

Once the Draft 2024-2025 Annual Business Plan is endorsed by the Committee, the draft document will be presented to the Council for its endorsement, prior to being released for consultation with The Parade Precinct business community for a period of twenty-one (21) days.

DISCUSSION

The Vision for The Parade is:

To maintain the status of Adelaide's premier mainstreet as a vibrant destination where residents and visitors can experience and enjoy a place to dine, shop, play and do business.

Based on the Vision, staff have identified the following four (4) Objectives, which form the basis of the Draft 2024-2025 Annual Business Plan:

- Courageously promote the Precinct and its businesses;
- Increase visitation and encourage expenditure;
- Increase business engagement and collaboration; and
- Provide strategic direction on the future growth and development of the Precinct.

To achieve these Objectives, it is recommended that the proposed Strategies and Deliverables be grouped into the following five (5) categories, all of which have been developed with the aim of meeting the four (4) Objectives outlined above:

Events & Placemaking

Develop, deliver and support meaningful experiences that create remarkable memories on The Parade.

Marketing & Communications

Backed by research and analytics, implement a range of marketing campaigns and communication strategies that promote the strengths of The Parade to target markets.

Identity & Brand

Ensure The Parade, Norwood remains Adelaide's premier mainstreet through delivering initiatives that create connections, improve loyalty and drive brand awareness and visitation.

Business Support & Development

Create a conducive business environment where people flourish through education, training and networking.

Administration

Ensure the ongoing and effective administration of the Committee (i.e. consultation material development for each financial year Annual Business Plan).

With regards to the funding of the abovementioned categories, it is suggested that the following allocation occur:

- Events & Placemaking \$35,000
- Marketing & Communications \$70,000
 - Website \$2,500
 - Social Media \$20,000
 - o Advertising \$47,500
- Identity & Brand \$110,000
 - Signage & Street Decorations \$45,000
 - o Merchandise \$5,000
 - o Competitions \$60,000

• Business Support & Development - \$5,000

- Training & Workshops \$3,000
- o Other \$2,000
- Administration \$5,000

A copy of the *Draft 2024-2025 Norwood Parade Precinct Annual Business Plan* is contained in **Attachment A**.

It should be noted that the details regarding the range of projects and initiatives that are proposed under each of these categories, will be presented to the Committee throughout the 2024-2025 financial year. The intent is not to include the specific projects and initiatives in the Annual Business Plan to allow flexibility and to respond to changing environments.

OPTIONS

The Committee can endorse the recommended Objectives, Strategies and Deliverables and associated funding presented in the *Draft 2024-2025 Norwood Parade Precinct Annual Business Plan* as being suitable. Alternatively, the Committee can amend, omit or propose new Objectives, Strategies, initiatives or programs for inclusion in the draft Annual Business Plan.

CONCLUSION

The Parade business community wants to see initiatives and programs planned by the Norwood Parade Precinct Committee that create tangible outcomes and an increase in the number of visitors to and expenditure within The Parade Precinct. As such it is important that the Strategies and Deliverables are measurable so that the results can be communicated.

COMMENTS

The funding associated with the *Draft 2024-2025 Norwood Parade Precinct Annual Business Plan* is driven by The Parade Separate Rate, which is also up for review this coming financial year. Any change to the Separate Rate will alter the content within the Annual Business Plan. Both the Separate Rate and the Annual Business Plan will be out on consultation at the same time should the Council endorse them as being suitable for consultation and engagement.

RECOMMENDATION

- 1. That the *Draft 2024-2025 Norwood Parade Precinct Annual Business Plan* be endorsed as being suitable to present to the Council for its endorsement and approval prior to its release for consultation with The Parade Precinct business community for a period of twenty-one (21) days.
- 2. That the Chief Executive Officer be authorised to make any editorial changes to the document prior to the document being released for consultation.

Attachment A

Development of the Draft 2024-2025 Norwood Parade Precinct Annual Business Plan

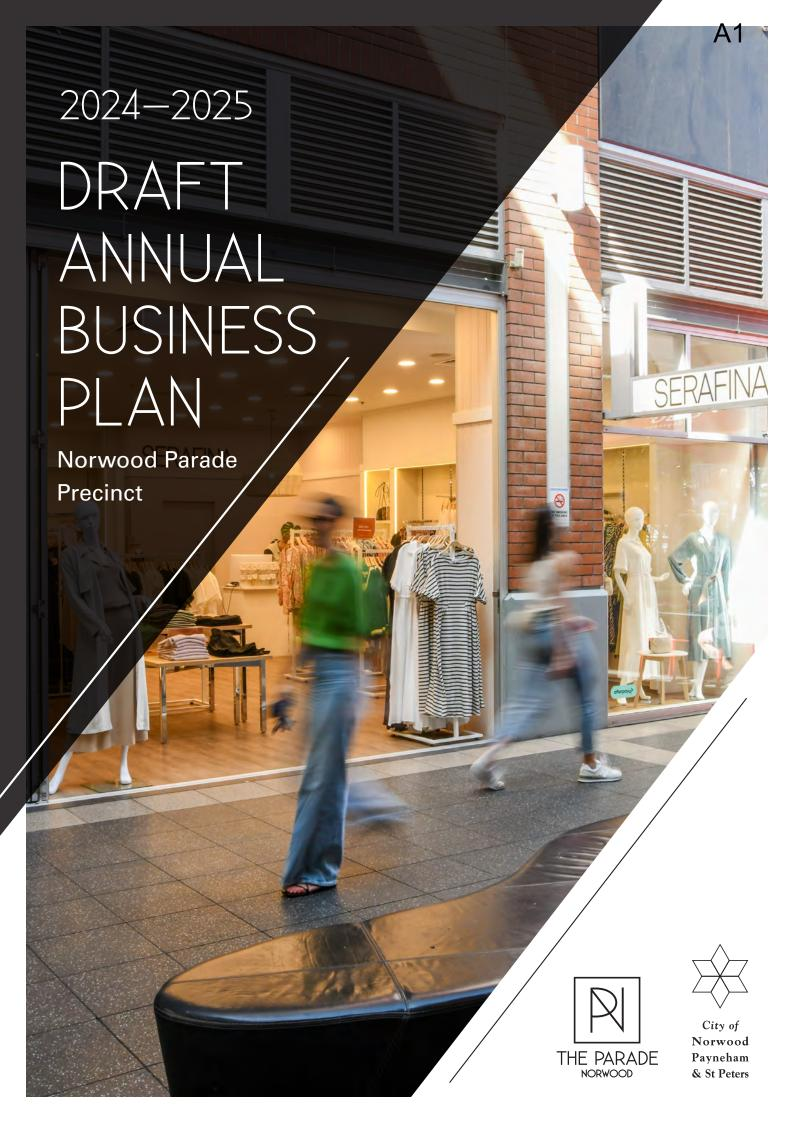
City of Norwood Payneham & St Peters 175 The Parade, Norwood SA 5067

Telephone 8366 4555

Facsimile 8332 6338

Email townhall@npsp.sa.gov.au Website www.npsp.sa.gov.au







CONTENTS

02

Overview

05

Purpose

05

Objectives

07

A Successful Precinct

09

Budget

/10

Strategies

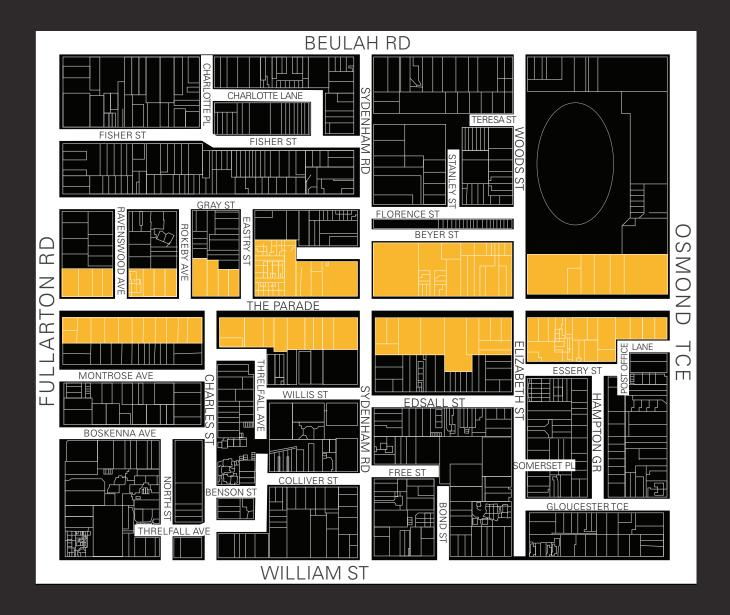
16

Monitoring & Reporting

OVERVIEW

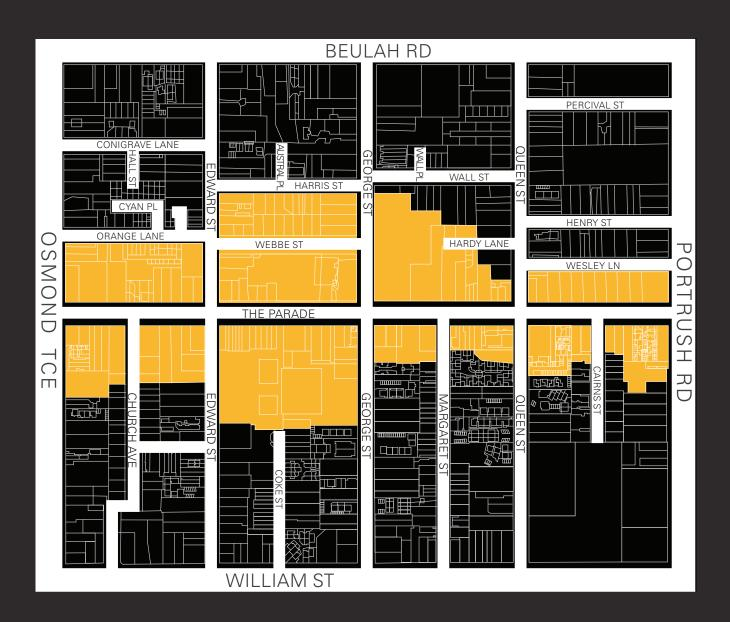
The City of Norwood Payneham & St Peters established the Norwood Parade Precinct Committee pursuant to Section 41 of the *Local Government Act 1999*. The Norwood Parade Precinct Committee is governed by Terms of Reference, which were adopted by the Council on 5 December 2022.

The Norwood Parade Precinct Committee consists of the Mayor, four Elected Members and eight Independent Members who represent the interests of commercial landlords and business owners trading within the Norwood Parade Precinct.



The Norwood Parade Precinct Committee is responsible for delivering exciting initiatives to develop and promote The Parade, Norwood as a vibrant retail, cultural and leisure destination for businesses, residents and visitors.

One of the roles of the Committee is to develop and recommend to the Council an Annual Business Plan and Budget for The Parade Precinct, while overseeing its implementation once approved by the Council.





PURPOSE

The Norwood Parade Precinct Committee works to support, educate and facilitate a healthy, vibrant business community with an emphasis on placemaking for the enhancement of The Parade. At the heart of it, the Committee is tasked with helping to drive the economic prosperity of The Parade, Norwood.

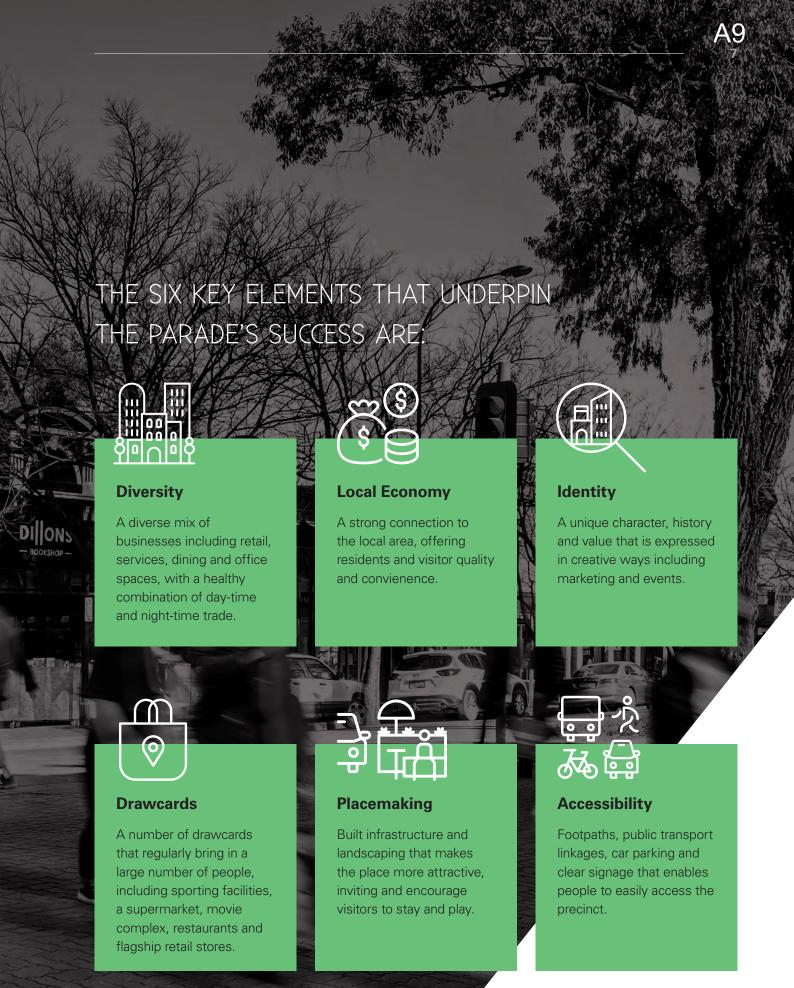
The 2024–2025 Annual Business Plan outlines a series of objectives and strategies that will achieve The Parade's overall vision.

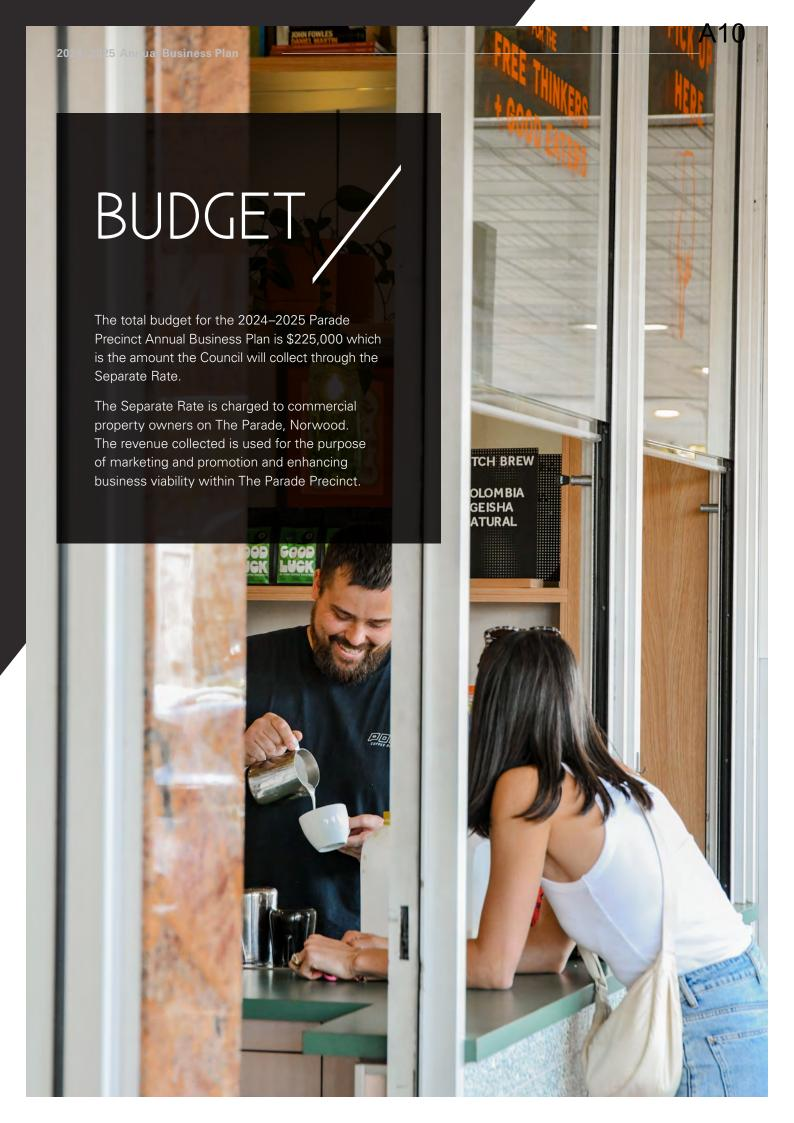
OBJECTIVES

The objectives of the 2024–2025 Annual Business Plan are to:

- Courageously promote the Precinct and its businesses
- Increase visitation and encourage expenditure
- Increase business engagement and collaboration
- Provide strategic direction on the future growth and development of the Precinct







BUDGET ALLOCATION

STRATEGY 01 - EVENTS & PLACEMAKING	\$35,000
STRATEGY 02 - MARKETING & COMMUNICATIONS	\$70,000
Website	\$2,500
Social Media	\$20,000
Advertising	\$47,500
STRATEGY 03 - IDENTITY & BRAND	\$110,000
Signage & Street Decorations	\$45,000
Merchandise	\$5,000
Competitions	\$60,000
STRATEGY 04 – BUSINESS SUPPORT & DEVELOPMENT	\$5,000
Training & Workshops	\$3,000
Other	\$2,000
STRATEGY 05 - ADMINISTRATION	\$5,000
TOTAL	\$225,000









DEVELOP, DELIVER AND

SUPPORT MEANINGFUL

EXPERIENCES THAT CREATE

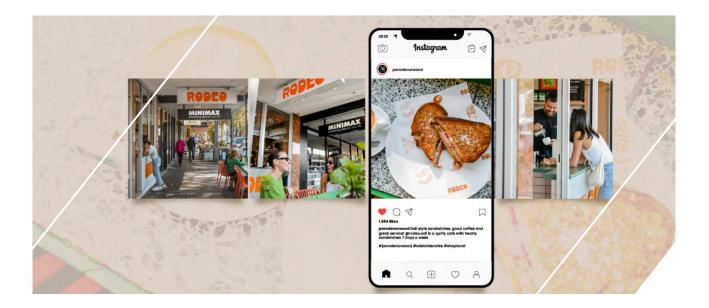
REMARKABLE MEMORIES

ON THE PARADE.

- 1.1 Support the Council's major events that are held on The Parade including but not limited to: Tour Down Under, Norwood Christmas Pageant, Art on Parade and A Day of Fashion.
- 1.2 Support events and activations underpinned by collaboration between the Council, businesses and the local community.

STRATEGY 02

MARKETING & COMMUNICATIONS



BACKED BY RESEARCH AND

ANALYTICS. IMPLEMENT

A RANGE OF MARKETING

CAMPAIGNS AND

COMMUNICATION STRATEGIES

THAT PROMOTE THE

STDENGTHS OF THE DADADE

TO TARGET MARKETS

2.1 Website

Continuously improve The Parade website and its functionality to maintain relevancy and engagement.

2.2 Social Media

Develop and deliver a social media strategy to maximise effectiveness of current channels, increase engagement with existing followers and attract new audiences.

2.3 Advertising

Develop and deliver advertising campaigns to promote The Parade across a wide variety of mediums to increase visitation and spending from Adelaide, Intra and interstate.

IDENTITY & BRAND



ENSURE THE PARADE,

NORWOOD REMAINS

ADELAIDE'S PREMIER

MAINSTREET THROUGH

DELIVERING INITIATIVES

THAT CREATE CONNECTIONS,

IMPROVE LOYALTY, AND

DRIVE BRAND AWARENESS

AND VISITATION.

3.1 Signage & Street Decorations

Install signage and street decorations to promote specific campaigns and events that are held within the Precinct.

3.2 Merchandise

Purchase environmentally friendly Parade branded merchandise and distribute to businesses and to community event attendees.

3.3 Competitions

Develop and deliver competitions for The Parade that engage businesses and encourage additional expenditure within The Parade Precinct.

STRATEGY 04

BUSINESS SUPPORT & DEVELOPMENT



CREATE A CONDUCIVE

BUSINESS ENVIRONMENT

WHERE PEOPLE ARE ABLE

TO FLOURISH THROUGH

EDUCATION, TRAINING

AND NETWORKING.

4.1 Training & Workshops

Host business training and workshops, to educate the business community on a range of topics such as marketing, finance, business planning, wellbeing and leadership in business.

4.2 Other

Provide additional support to businesses within the Precinct as necessary.

ADMINISTRATION



ENSURE THE ONGOING

AND EFFECTIVE

ADMINISTRATION OF

THE COMMITTEE.

5.1 Catering for Committee Meetings.

5.2 Develop, promote and consult on Committee documentation including, but not limited to Committee Membership and the Norwood Parade Precinct Annual Business Plan.

ONITORING 8 REPORTING

The Norwood Parade Precinct Annual Business Plan will be monitored and evaluated by the Council.

Progress reports on the implementation of this Plan, will be presented to the Norwood Parade Precinct Committee at each meeting.

Methods of measurement may include:

- Website and social media reports
- Visitation and attendance numbers at events
- Business participation in events and initiatives
- Analysis data from competition entries
- Level of spending within the Precinct
- Occupancy rates
- Written and verbal feedback received from businesses and the community



Visit Us

City of Norwood Payneham & St Peters
Economic Development & Strategy
175 The Parade, Norwood
theparadenorwood.com

Contact Us

Tyson McLean Economic Development Officer

tmclean@npsp.sa.gov.au 08 8366 451**2**

Get Social With Us

#ParadeNorwood @ParadeNorwood /TheParadeNorwood

City of Norwood Payneham & St Peters 175 The Parade, Norwood SA 5067

Telephone 8366 4555

Email townhall@npsp.sa.gov.au
Website www.npsp.sa.gov.au

Socials f /cityofnpsp @cityofnpsp





City of Norwood Payneham & St Peters

5.4 THE PARADE PRECINCT OCCUPANCY LEVELS ANNUAL ASSESSMENT 2023

REPORT AUTHOR: Economic Development Officer

GENERAL MANAGER: Chief Executive Officer

CONTACT NUMBER: 8366 4512 FILE REFERENCE: qA119911 ATTACHMENTS: A - B

PURPOSE OF REPORT

The purpose of this report is to provide the *Norwood Parade Precinct Committee* with the annual assessment of the occupancy levels within The Parade Precinct.

BACKGROUND

As part of The Parade Precinct Occupancy Levels report which was presented to the *Norwood Parade Precinct Committee* in November 2019, the Committee was advised that an assessment of The Parade Precinct's occupancy rates will be conducted annually and that the findings will be presented to the Committee, the Council's *Business & Economic Development Advisory Committee* and the Council. Since 2019, Staff have expanded the extent of the occupancy level surveys, now covering the majority of the business precincts within the City. The other Precincts that have had their occupancy rates recorded to date, include Magill Road and Kent Town. The most recent surveys were undertaken on the following dates:

- The Parade Precinct 14 December 2023;
- Magill Road Precinct 13 December 2023; and
- Kent Town Precinct 19 and 21 December 2023.

The initial assessment, which was undertaken in 2019, was in response to a report published by JLL Australia, on the vacancy levels of Adelaide's "high streets" (main streets). The "high streets" assessed by JLL Australia as part of that report and all of the subsequent reports prepared by JLL Australia include:

- The Parade, Norwood;
- Prospect Road, Prospect;
- Hindley Street, Adelaide;
- Rundle Street, Adelaide;
- King William Road, Goodwood;
- O'Connell Street, North Adelaide; and
- Jetty Road, Glenelg.

The latest report prepared by JLL Australia is the 3Q23 Adelaide Retail High Street Overview, a copy of which is contained in **Attachment A**. It is important to note that JLL Australia define The Parade (for the scope of their measurement) as being all ground floor tenancies directly fronting The Parade between Osmond Terrace and Portrush Road. It was due to this restricted scope that the Council decided to undertake its own assessment, which is inclusive of the entire Precinct, as defined by the Council in its Terms of Reference for the Norwood Parade Precinct Committee. A map showing the extent of the precinct is contained in **Attachment B**. It was subsequently determined that it would be valuable for all of the Council's Economic Development Precincts to also be monitored, with each Precinct having its own predefined boundary. Undertaking an annual assessment of all of these precincts, enables the Council to monitor the 'health' of the precincts and identify opportunities to provide support.

The JLL Australia report and **Table 1** below, show that the majority of Adelaide's retail "high streets" are experiencing steady occupancy levels. The only high streets to have experienced a change (positive) over 3% from Third Quarter (July, August, September) 2022 to Third Quarter (July, August, September) 2023 were Jetty Road and The Parade, both of which are the most occupied high streets that are monitored by JLL Australia. **Table 2** also contains a summary of the findings from the Staff annual 4Q data collection for the three (3) Economic Development Precincts (The Parade, Magill Road and Kent Town).

In the JLL Australia report, The Parade has been recognised as the best performing "high street" in respect to tenancy occupancy, 2.8% ahead of Jetty Road. In addition, The Parade continues to have an occupancy rate above that of the 'Blended Average' of all high streets which sits at 93.6%.

TABLE 1: RETAIL HIGH STREETS OCCUPANCY LEVELS - JLL AUSTRALIA FINDINGS

Street	Occupancy Rate 3Q22	Occupancy Rate 3Q23	Change (3Q22-3Q23)
Prospect Road, Prospect	95.9%	93.5%	Declined 2.4%
Hindley Street, Adelaide	87.3%	86.8%	Declined 0.5%
Rundle Street, Adelaide	92.7%	93.8%	Improved 1.1%
King William Road, Goodwood	94.5%	94.4%	Declined 0.1%
O'Connell Street, North Adelaide	91.7%	92.7%	Improved 1%
Jetty Road, Glenelg	90.3%	95.2%	Improved 4.9%
The Parade, Norwood	94.0%	98.0%	Improved 4%

Notes: Data provided by JLL Australia.

TABLE 2: ECONOMIC DEVELOPMENT PRECINCTS OCCUPANCY LEVELS - STAFF FINDINGS

Street	Occupancy Rate 4Q22	Occupancy Rate 4Q23	Change (4Q22-4Q23)
The Parade, Norwood	92.5%	96.5%	Improved 4%
Magill Road	94.0%	95.0%	Improved 1%
Kent Town	93.0% (1Q23)	92.4%	Declined 0.6%

Notes: Data collected by NPSP Staff

RELEVANT STRATEGIC DIRECTIONS & POLICIES

The relevant Outcome and Objective contained in CityPlan 2030 are outlined below:

Outcome 3: Economic Prosperity

A dynamic and thriving centre for business and services.

• Objective 3.1 A diverse range of businesses and services.

The relevant Strategies and Actions contained in the 2021-2026 Economic Development Strategy are outlined below:

Strategy 2.2: Support the City's vibrant mainstreet precincts.

Action 2.2.3 Monitor vacancy rates on The Parade by undertaking annual audits.

Strategy 3.3: Facilitate communication, education and networking programs to support businesses.

• Action 3.3.1 Continue to grow the business database and communicate on a regular basis, including a process to identify new businesses.

DISCUSSION

For the purpose of this report, occupancy levels are defined as a percentage of all available commercial properties (residential properties are not included) that are currently being actively utilised by a business. In retail precincts such as The Parade, the occupancy level is usually calculated on the number of commercial tenancies located on the ground floor predominately comprising of retail and commercial uses. However, given the small number of aboveground floor tenancies within the Economic Development Precincts, these tenancies have also been included in the assessment. Generally, the occupancy level measures the state of the local property market by representing the level of activity and demand for property.

It should also be noted that in undertaking the assessment, Council staff made the following assumptions:

- tenancies classified as being vacant are those that:
 - have signage indicating that the premises or part of the premises was for lease;
 - tenancies that have a 'Leased' sign and were still vacant and the Council was not aware of a new business preparing to occupy the space; and
 - tenancies that did not have signage but were empty and the Council was not yet aware of any new business preparing to occupy the space.
- there were two (2) tenancies where it was unclear whether the premises were occupied or whether they were vacant and for this reason, these tenancies were excluded from the assessment and do not form part of the occupancy figures;
- the ORTA development site has not been included in the figures:
- Norwood Oval is not counted in the occupancy figures, however is included in the tenancy mix figures;
- the Norwood Town Hall is also not included in the occupancy figures, however is included in the tenancy mix figures.

On 14 December 2023, Council staff undertook an assessment of The Parade Precinct (as defined in the *Norwood Parade Precinct Committee* Terms of Reference, which extends from Fullarton Road to Portrush Road) occupancy levels to understand the current health of the Precinct, the changes that have occurred over the past 12 months and to compare the research with the findings in the latest JLL Australia report. All information is correct as of that date.

The survey conducted by Council staff found the following:

- there is currently a total of 373 tenancies within The Parade Precinct;
- 360 tenancies were occupied by a business (plus Norwood Oval and the Town Hall bringing the total to 362):
- there were thirteen (13) vacant tenancies (15 less than at the same time in 2022) within The Parade Precinct, which equates to an occupancy level of 96.5% (up from 92.5% in 2022);
- eight (8) vacant tenancies are located on the northern side of The Parade (3 less than 2022) and the northern side has an occupancy level of 95.9% (186 out of 194 tenancies); and
- five (5) vacant tenancies are located on the southern side of The Parade (12 less than 2022) and the southern side has an occupancy level of 97.2% (174 out of 179 tenancies).

In an attempt to build on the data that is collected, staff have also continued to monitor the tenancy mix within The Parade Precinct, as it is important to understand the diversity of businesses, as well as any trends that are becoming apparent. Too many of a particular type of business can impact on the Precinct's attractiveness as a destination. In contrast, the establishment of some types of business clusters can also create competition, which is a positive outcome for visitors. **Table 3** below, showcases the tenancy mix within the Precinct in 2022 to 2023:

TABLE 3: TENANCY MIX OF THE PARADE PRECINCT - 2022 AND 2023

Sector	Number (2022)	Percentage (%) (2022)	Number (2023)	Percentage (%) (2023)
Retail	101	29.3	103	28.4
Dining & Entertainment	70	20.3	71	19.6
Professional	65	18.8	76	20.9
Medical, Health & Wellbeing	55	16.2	58	16.0
Hair/Beauty	35	10.1	41	11.3
Training/Employment	9	2.6	8	2.2
Community	5	1.4	5	1.3
N/A (i.e. Leased signage but no business yet)	5	1.4	N/A	N/A
TOTAL	345	100%	362	100%

Table 4 below, segregates the 'Retail' and 'Professional' sectors into sub-sectors to enable a deeper understanding. Retail is segregated into two (2) categories, 'Clothing' and 'Product', which is inclusive of businesses that specialise in homewares, furniture, grocery stores, toys etc. The Professional sector is segregated into three (3) categories 'Technical' which includes, architects, graphic design, IT, marketing agencies etc, 'Financial', which includes accountants, banks, brokers etc, and 'Real Estate'.

TABLE 4: RETAIL AND PROFESSIONAL SECTOR BREAKDOWN - 2022 AND 2023

Sector Breakdown	Number (2022)	Percentage (%) (2022)	Number (2023)	Percentage (%) (2023)
Retail – Product	66	65.3	69	67.0
Retail – Clothing	35	34.7	34	33.0
Professional – Technical	35	53.8	43	56.6
Professional – Financial	24	36.9	28	36.8
Professional – Real Estate	6	9.2	5	6.6

The changes experienced within the Precinct, include the introduction of a number of new businesses, many of whom have come online thanks to the completion of the COMO development. Also, businesses located within George House, which has had a new sign installed, making identification of tenants easier. The new and relocated businesses include:

NEW

- Embrace (located at 1 The Parade);
- Fussy's Hair Design (located in The Parade Pavilion (47));
- Version Brand Design (located at 2a/53 The Parade moved from Kensington Road);
- Outside Square (located at 2b/53 The Parade moved from Magill Road);
- Hot Pot Little Panda (located at 85 The Parade);
- Echo Hair & Beauty (located at 2/89 The Parade moved from Kent Town);
- **Eastside Compounding** (located at 20/177-193 The Parade);
- Norwood Alterations (located at 19/177-193 The Parade);
- Momentea (located at 11/177-193 The Parade);
- Ooh La La Lash Boutique (located to 1/223 The Parade);
- Luna & Sol (coming soon) (located at c/225 The Parade);
- Nailed It (located at 258 The Parade);
- **Dumpling Centre** (located at 256 The Parade);
- Rodeo (located at 224 The Parade);
- Saimai's Thai Treats (located to 210D The Parade);
- **Tea Tee** (located at 202 The Parade);
- Maya Beauty Bar (Norwood Mall);
- One-Systems (Norwood Mall returned after leaving the mall for a period);
- Jenny's Bakery (Norwood Mall);
- Mr Cheese (Norwood Mall);
- Boost (Norwood Mall relocated from Norwood Place);
- Coles (Norwood Mall);
- Fineco (coming soon) (Norwood Mall);
- Vintage Cellars (Norwood Mall);
- Sushi Hub (Norwood Mall);
- Mascavado (Norwood Mall);
- Total GP Care (Norwood Mall);
- Kieser Norwood (Norwood Mall);
- Thomas Farms (Norwood Mall);
- Smile Society (Norwood Mall);
- Simone Perele (located at 154 The Parade);
- Norwood Nails Design & Eyelashes (located at 2/154 The Parade);
- Marro's Hair & Beauty (located at 148B The Parade);
- Award Mortgage (located at 134A The Parade);
- Total Dermatology (located at 106 The Parade);
- Just Living (located at 3a/92-94 The Parade);

- Floorworld (located at 60 The Parade);
- John Baraiolo & Co (located at 42 The Parade);
- MCP+P (located at 10 The Parade); and
- Thor energy (located at 6 The Parade).

TABLE 5: SECTOR SUMMARY OF BUSINESSES - OPENED IN THE PRECINCT

Sector	Number of businesses to have opened
Dining & Entertainment	7
Medical, Health & Wellbeing	7
Hair/Beauty	9
Retail	11
Professional	6
Training/Employment	0
TOTAL	40

RELOCATED

- Adelaide Colonic Health (relocated within the Precinct to 3 The Parade);
- Norwood Family Practice (relocated to 43 The Parade); and
- **Bupa Optical** (relocated to 254 The Parade).

Some of the businesses that have left The Parade Precinct since the previous assessment include:

- Adelaide Reproductive Health Centre (the Doctor operates out of various hospitals);
- The Bod Squad (moved to Fullarton Road, Norwood);
- London Skin Clinic;
- Only 1 Hair Salon (closed completely);
- Campbell Page (closed Norwood site);
- Belroc Homes (moved to Payneham Road);
- Cosmetic Laser Solutions (moved to Fullarton);
- K-Baby Q (closed completely);
- Rain Modern Asian Bistro (closed completely);
- Phi Permanent Makeup (closed completely);
- Teamazing (closed Norwood store);
- Scribbles Junction (closed completely);
- Whole Foods by Argo (closed completely);
- Wok your Way (sold franchise);
- Tang Dessert (closed completely);
- Pasta Chef (closed completely);
- Hanger Lane (closed completely);
- Uncle Albert's (closed completely);
- Excel Nails (sold franchise, rebranded to Norwood Nails Design & Eyelashes);
- Prana Healing (closed completely);
- Intrepid;
- Pawnbrokers World (closed completely); and
- Joe & Frank's Dentures (closed completely).

TABLE 6: SECTOR SUMMARY OF BUSINESSES - LEFT THE PRECINCT

Sector	Number of businesses to have left
Dining & Entertainment	7
Medical, Health & Wellbeing	5
Hair/Beauty	4
Retail	4
Professional	2
Training/Employment	1
TOTAL	23

The results of the occupancy survey have demonstrated that there is an increase in the number of food and beverage related businesses, as a result of the COMO development, however the number of dining/entertainment businesses overall has remained fairly stable. As can be seen via the two (2) summary tables of businesses to have entered and left the Precinct, all sectors experienced a growth, besides Dining & Entertainment which remained the same and Training/ Employment which declined.

Given the importance of having a good mix of businesses in the Precinct, it will be critical for the Committee and the Council to continue to monitor the number of businesses in each sector within the Precinct, as an oversupply in any one (1) sector could have a detrimental impact on the longevity of The Parade.

In respect to the location of vacant tenancies, the only clusters are at 231 The Parade, which has previously been listed as for sale, and the former Beaurepairs site, which has been earmarked for redevelopment. Beyond this, the vacant tenancies are spread throughout the Precinct.

A more in-depth analysis of the spread of vacant tenancies can be achieved through segregating the Precinct into three (3) sections. The results are as follow:

- The Parade between Fullarton Road and Osmond Terrace = occupancy rate of 96.6% (112 out of 116)
- The Parade between Osmond Terrace and George Street = occupancy of 97.2% (138 out of 142)
- The Parade between George Street and Portrush Road = occupancy rate of 95.7% (110 out of 115)

The next assessment is scheduled to be undertaken in late 2024.

The information that has been presented and discussed in this report will be used to create the *Norwood Parade Precinct Occupancy Report 2023* document which will go onto the Council website under the 'Invest in NPSP' page. Feedback from businesses is that this document is used by a range of businesses and has been accessed by a number of investors in the Precinct.

In addition, the information will also be used to update the City-wide Occupancy Report, which will provide more detail on the importance of occupancy, tenancy mix, and turnover for a number of economic development precincts within the City of Norwood Payneham & St Peters.

OPTIONS

Not Applicable.

CONCLUSION

The results of these investigations reflect the significant investment that both the Council and the Norwood Parade Precinct Committee have continued to make in supporting The Parade Precinct. Marketing and promotion of the mainstreet, competitions, events and activations have all been undertaken to benefit businesses within the Precinct and encourage new businesses to the Precinct to fill vacant tenancies.

Given the importance of monitoring the occupancy levels within The Parade Precinct, Council Staff will continue to conduct annual occupancy assessments and provide written reports to the *Norwood Parade Precinct Committee*, as well as the Council's *Business & Economic Development Advisory Committee* and the Council to ensure a healthy and vibrant Precinct is maintained.

COMMENTS

Whilst it is acknowledged that a high occupancy level is a positive representation of the health of the Precinct, research has shown that when occupancy levels go above 95%, the rental market is considered to be in a good state and landlords consequently tend to increase rents, which in turn can have a negative impact on tenancy mix. It also means that landlords can afford to be selective about the type of tenants that they place in the individual properties. Therefore, maintaining an occupancy level of between 91% - 95% appears to be the optimal level for a successful precinct. The current occupancy rate of The Parade is 96.5%, which could be beneficial if landlords focussed on selecting tenants that added value to the Precinct, rather than duplicating what is already there. It is also critical that landlords do not see the high occupancy rates as an opportunity to increase rates, as this could have a detrimental impact on the vibrancy of the Precinct.

RECOMMENDATION

- 1. That The Parade Precinct assessment information be used to produce the *Norwood Parade Precinct Occupancy Report 2023* and update the *Activity Precincts Occupancy Report.*
- 2. That an annual audit of The Parade Precinct Occupancy rate continue to occur.

Attachment A

The Parade Precinct Occupancy Levels
Annual Assessment 2023

City of Norwood Payneham & St Peters 175 The Parade, Norwood SA 5067

Telephone 8366 4555 Facsimile 8332 6338

Email townhall@npsp.sa.gov.au Website www.npsp.sa.gov.au



City of Norwood Payneham & St Peters



Adelaide retail high street overview

Contents

01

06

Executive summary

Jetty Road

02

07

Consumer sentiment and retail turnover

The Parade

03

08

Rundle Street

King William Road

04

09

Hindley Street

Prospect Road

05

O'Connell Street




Executive summary

Despite inflation remaining stubbornly high, and retail trade in South Australia moderating, vacancy along Adelaide's retail high streets reached the lowest point ever recorded since JLL began tracking the data in 2015.

However, occupier demand wasn't uniform across the market. The vacancy rate decreasing along Rundle Street, Jetty Road and reaching a record low of 2.0% along The Parade in Norwood. Conversely, the vacancy rale increased moderately along King William Road, Prospect Road and Hindley Street.

The blended vacancy rate across all tracked precincts reached 6.4% in Q3 2023, 0.2 percentage points below the previous low of 6.7% recorded in 2016.



Precinct	Vacar		
Precinct	Q3 2023	Q1 2023	
Rundle Street, CBD	6.2	8.3	_
Hindley Street, CBD	13.2	11.3	
O'Connell Street, North Adelaide	7.3	7.3	4
The Parade, Norwood	2.0	3.3	_
King William Road, Goodwood / Hyde Park	5.6	4.7	
Jetty Road, Glenelg	4.8	7.3	_
Prospect Road, Prospect	6.5	5.3	
Blended	6.4	6.9	_

Consumer sentiment and retail turnover

Consumers are proving resilient in South Australia, despite the current macroeconomic backdrop of recently higher interest rates and higher inflation. On a rolling annual basis to September 2023, retail trade growth reached 7.1% - a level stronger than all other states and territories in Australia apart from the ACT, and well above the national rolling annual trade growth of 5.2%.

However, retail trade growth is slowing. When examining quarter on-quarter growth (a more immediate barometer of retail demand), spending has moved into negative territory in two of the most important categories in the high street retail landscape – fashion and dining out.

On a rolling quarterly basis to September 2023, retail trade growth in the fashion category has been negative for four consecutive months,

reaching -1.2% in September 2023. Retail trade growth in the dining out categories has been mixed. Spending in restaurants and cafes has been negative for three consecutive months. However, spending in the take-away eateries category has maintained growth, indicative of consumers trading down to more affordable dining options to allocate spending towards. That being said, consumer spending growth in cafés, restaurants and catering services is still 27.4% on a rolling annual basis to September 2023 – the strongest rate of growth recorded in the category since late 2008.

SA's labour force remains robust, which will continue to support retail trade over the short-term. As at September 2023, SA's seasonally adjusted unemployment rate is 3.7% - 0.1 percentage point above the record low reached last month.



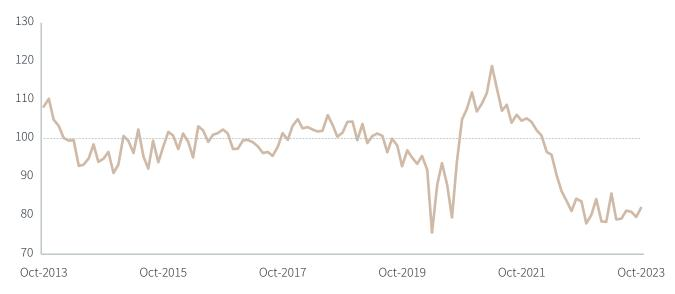
Figure 1
Retail turnover (y-o-y): South Australia and Australia



Source: Australian Bureau of Statistics, JLL Research

Predictably, the grip of inflation presents a challenge to consumer demand. This is reflected in Westpac-Melbourne Institute Index of Consumer Sentiment, which, although improving on the back of a pause in the official cash rate, remains below the 100 index point which delineates between optimism and pessimism (82 in October 2023).

Figure 2
Westpac-Melbourne Institute Index of Consumer Sentiment



Source: Westpac-Melbourne Institute, JLL Research

Rundle Street, CBD

Retailer demand for space along Rundle Street continued in Q3 2023 with the vacancy rate along the strip decreasing to the lowest level recorded since 2018. Over the six months to September 2023, headline vacancy fell to 6.2% - less than half of the COVID-19 peak vacancy rate of 13.7% recorded in Q3 2021.

Rundle Street's reputation as a fashion destination was enhanced in Q3 2023 with the opening of multiple new stores from national and global fashion retailers. Cue and Veronika Maine opened new stores in the former Kathmandu space at 201-203 Rundle Street. Sass & Bide returned to Rundle Street, opening a store at 236 Rundle Street in the former Decjuba space after Decjuba relocated to Rundle Mall. Additionally, global fashion label Oroton opened its second full-line store at 257 Rundle Street in the former Bauhaus space, and Calibre committed to a new store at 261 Rundle Street. This continues a strong period of fashion retailer demand recently that included new store openings from

Assembly Label, Carla Zampatti, Viktoria & Woods, Florsheim and Crumpler.

Demand from hospitality groups also improved with three new cafés and restaurants opening in Q3 2023.

National burger chain Milky Lane opened its first SA store at 272 Rundle Street,

Italian eatery Enoteca Bar & Cucina opened in the former La Taberna space at 281 Rundle Street, and Lenox Avenue opened its second Adelaide restaurant at 278 Rundle Street.

Rundle Street remains the most important fashion destination of all tracked high streets. As of Q3 2023, 34% of all traders along the strip were fashion operators, more than double the blended proportion of fashion operators across Adelaide's tracked high streets (15.4%).



Image source: Sass & Bide

Hindley Street, CBD

The vacancy rate along Hindley Street edged up to 13.2% in Q3 2023, increasing from 11.3% six months ago. The figure represents the highest vacancy rate among all tracked Adelaide retail high streets.

However, the moderate increase in vacancy over the last six months was more a result of closures of more transient-natured offerings such as massage parlours and convenience store retailers. When looking at the retailer categories that underpin Hindley Street – cafés and restaurants, and pubs and nightclubs – there was no tangible change in the vacancy rate in these categories from a year ago.

New entrants to the Hindley Street tenancy mix over the last six months included Dumpling Lab opening its second restaurant at 33 Hindley Street and bubble tea café SweetSoon opening at 68 Hindley Street. However, these openings were counter-balanced by closures of burger restaurant Hello Harry and café Doppio Noshery, both at 33 King William Street (cnr of Hindley and King William Street).

Daytime economic activity in the precinct is expected to improve further with the announcement of the full refurbishment and repositioning of the Netter Building at 2-4 Hindley Street into a creative industries-oriented commercial building. However, completion timing on the project is currently undisclosed.

Over the medium term, the ongoing health sector clustering within the Bio-Med City precinct along the western edge of North Terrace, comprising the Royal Adelaide Hospital, SAHMRI and SAHMRI2, as well as two university research facilities, will further support day-time retail trade. With the expectation that commercial office development will soon be underway in the precinct, the daily white-collar worker density will increase.



O'Connell Street, North Adelaide

The vacancy rate along O'Connell Street was stable at 7.3% in Q3 2023. This follows on from reduction of 4.2 percentage points over the 12 months to Q1 2023, which represented the strongest decrease in vacancy across all tracked high streets over that time period.

There were two new beauty retailers opening stores along the strip over the past six months with The Tan Club Co. launching at 31 O'Connell Street and Color Club Nails & Beauty opened in an O'Connell Street facing tenancy at North Adelaide Village. The proportion of dining out options remained the highest of all tracked

high streets (43%) with two new restaurants opening. AMMŌS Greek Bistro opened in the former Zaep restaurant space at 22 O'Connell Street and Lucky Dumpling and Noodle opened at 26 O'Connell Street.

The major mixed-use development Eighty-Eight O'Connell is expected to complete in mid-2025. This will increase the local consumer base as well as enhance the retail offerings along the strip with additional ground floor retail space within the project.



Image source: Artist Impression, https://88oconnell.com/

Jetty Road, Glenelg

The recovery of the Jetty Road retail precinct has been strong with the largest annual decrease in vacancy of all tracked markets recorded along the high street. The vacancy rate on Jetty Road has halved over the last 12 months, reaching 4.8% in Q3 2023 – the second lowest vacancy rate on record in the precinct since JLL Research began tracking the data in 2016.

New retail offerings to open in Q3 2023 included German street food operator Imbiss Café and chain bubble tea retailer Gong Cha. Additionally, health services organisation Kid Sense Child Development opened along the strip, as well as local beverage manufacturer South Ave Seltzer opening its head office along Jetty Road.

With inbound tourists into Australia increasing by 248% on a rolling annual basis to August 2023, Glenelg is likely to attract a disproportionate number of tourists visiting South Australia. This is expected to support consumer spending along the strip over the short-to-medium term.



Image source: Talphin Group https://www.jettyroadglenelg.com.au/news/introducing-jetty-road-glenelgs-newest-luxury-hotel

The Parade, Norwood

The Parade recaptured the title of Adelaide's tightest retail high street in Q1 2023 after a marginal vacancy uplift six months ago. As at Q1 2023, vacancy along The Parade decreased to 3.3% - the tightest level of vacancy recorded along the strip since JLL Research began tracking the data in 2015. After an initial vacancy spike in the early COVID-19 period, occupier demand for space along The Parade has been very strong with vacancy falling rapidly from a peak of 14.7% recorded in Q3 2020.

With limited opportunity to secure retail space along the strip, there was a small number of new

store openings recorded over the last six months. Notably, global fashion retailer Simone Pérèle opened its first flagship store in Adelaide at 154A The Parade. Additionally, new hospitality offering Rodeo Food and Beverage opened in the former Wholefoods by Argo space (224B The Parade).

High density residential projects along the strip are building stronger local consumer catchments with multiple projects currently at various stages of development.



Image source: https://www.theparadenorwood.com/

King William Road, Goodwood / Hyde Park

The vacancy rate along King William Road was broadly unchanged at Q3 2023 with one additional shopfront becoming vacant over the last six months. As a result, vacancy increased 0.8 percentage points to 5.6%. This follows on from the lowest vacancy rate recorded on the street since JLL began tracking the data, which was recorded in Q1 2023 (4.7%).

King William Road continues to attract liquororiented hospitality operators. In Q3 2023, Alt. Wine Bar opened at 151 King William Road and Four Sides Bar and Kitchen opened at 165A King William Road. This follows on from a wave of hospitality openings recently including Willy's Wine Shop, Spier & Wright Whisky Merchants, and Amor Wine Tapas Cocktails.

These hospitality operators are generally leasing space being made available from closing beauty retailers. As a result, the proportion of beauty operators along King William Road has fallen from 18% to 14% over the last two years and is no longer the strongest cohort of beauty retailers along Adelaide's tracked high streets.



Image source: https://kingwilliamroad.com.au/

Prospect Road, Prospect

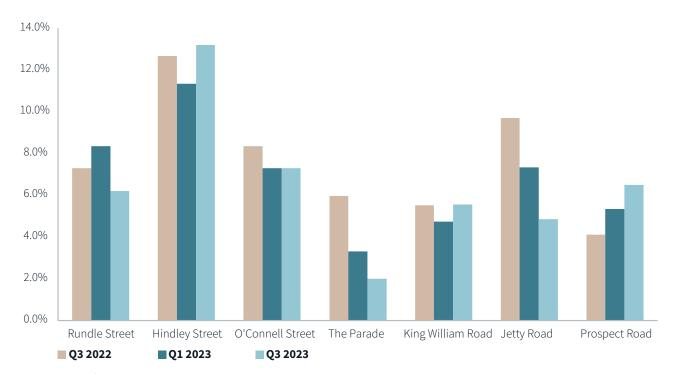
The vacancy rate along Prospect Road has increased for two consecutive six-monthly periods, reaching 6.5% in Q3 2023. This represents the highest vacancy rate recorded along the strip since the onset on the COVID-19 pandemic in Q3 2020 (7.1%). However, it must be noted that given the smaller size of Prospect Road, this increase in vacancy reflects one additional shopfront becoming available for lease over the last six months.

Despite the increase in vacancy, there were a number of notable retailer openings over the period. Vintage fashion operator
Hand-Me-Down Heat and hairstylist Curjo Hair
opened at tenancies within 77 Prospect Road.
Notable closures included long-standing toy and
giftware retailer Wild Fusion shutting its door at
124 Prospect Road.

A new eight tenancy retail development at 85 Prospect Road is currently under construction, predominantly seeking hospitality retailers.

Figure 3

Overall vacancy: Adelaide retail high streets, Q3 2022 to Q3 2023



Source: JLL Research



Author

Rick Warner

Director, Research +61 8 8233 8812 rick.warner@jll.com

JLL Contacts

David Cooper

Head of Property & Asset Management – SA +61 413 002 837 david.cooper@jll.com

Jessica Mascione

Executive, Retail Leasing – SA +61 438 859 647 jessica.mascione@jll.com

Victoria Everett

Executive, Retail Leasing – SA +61 423 444 022 victoria.everett@jll.com

JLL Office

Kaurna Country Level 18, Grenfell Centre 25 Grenfell Street Adelaide SA 5000 Australia +61 8 8233 8888

About JLL

For over 200 years, JLL (NYSE: JLL), a leading global commercial real estate and investment management company, has helped clients buy, build, occupy, manage and invest in a variety of commercial, industrial, hotel, residential and retail properties. A Fortune 500° company with annual revenue of \$20.9 billion and operations in over 80 countries around the world, our more than 105,000 employees bring the power of a global platform combined with local expertise. Driven by our purpose to shape the future of real estate for a better world, we help our clients, people and communities SEE A BRIGHTER WAYSM. JLL is the brand name, and a registered trademark, of Jones Lang LaSalle Incorporated.

Attachment B

The Parade Precinct Occupancy Levels
Annual Assessment 2023

City of Norwood Payneham & St Peters 175 The Parade, Norwood SA 5067

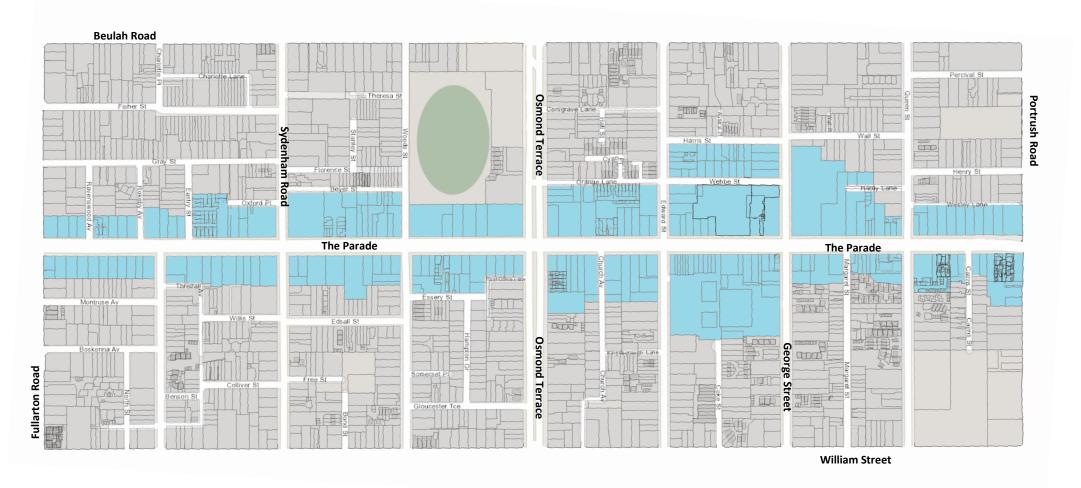
Telephone 8366 4555 Facsimile 8332 6338

Email townhall@npsp.sa.gov.au Website www.npsp.sa.gov.au



City of Norwood Payneham & St Peters

NORWOOD PARADE PRECINCT



Commercial properties highlighted in blue form The Parade Precinct and are contributors to The Parade Separate Rate.

Image from South Australian Property and Planning Atlas.





& St Peters

6. OTHER BUSINESS

(Of an urgent nature only)

7. **NEXT MEETING**

Tuesday 30 April 2024

8. CLOSURE